Role of a Professional Association in Today's Healthcare Environment

Esther Abels, Visiopharm, DPA President

Dr. Daniel Gonzalez, University of Pittsburgh Medical Center

Moderator: Dr. Nada Shaker, Ohio State University



GENERAL INSTRUCTIONS

You will hear today's presenters through your computer or phone; however, participants will be in a listen only mode.

You can send questions by typing into the **chat box**.

Use the #dpatweet to share your thoughts and continue the conversation.



DISCLAIMER

Opinions expressed in this presentation are solely those of the author or presenters, and do not necessarily reflect those of the DPA, OSU, Visiopharm, or UPMC.

The information presented herein is not specific to any product of DPA, OSU, Visiopharm, or UPMC.

The information contained herein does not constitute, and should not be construed as, any promotion of DPA, OSU, Visiopharm, or UPMC.



PANELISTS



Esther Abels
Visiopharm
DPA President



Dr. Daniel GonzalezUniversity of Pittsburgh
Medical Center



Role of a Professional Association in Today's Healthcare Environment

Daniel Gonzalez, MD
University of Pittsburgh Medical Center





Shaping Our Careers

As a rising resident and current fellow, how has being a member of the DPA helped my career?


In what ways have I been able to contribute to the DPA?

How does the DPA's goals align with my profession and practice?





Opportunity







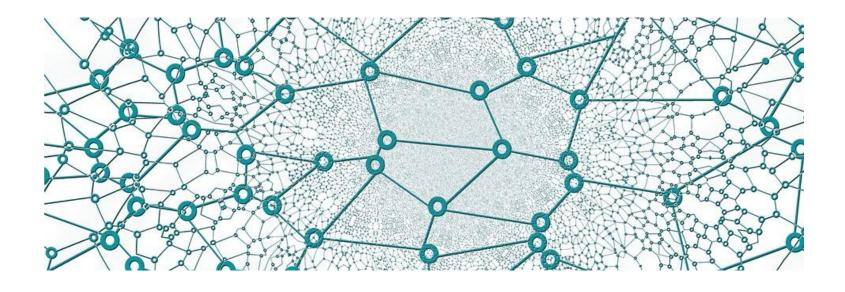
Collaboration







Networking





Role of a Professional Association in Today's Healthcare Environment

Esther Abels, Visiopharm DPA President





I believe in the right treatment for the right patient at the right time.







Digital Pathology



Increase network of brainpower, share knowledge



Optimize Market
Access Efficient,
efficiency &
implement effectively

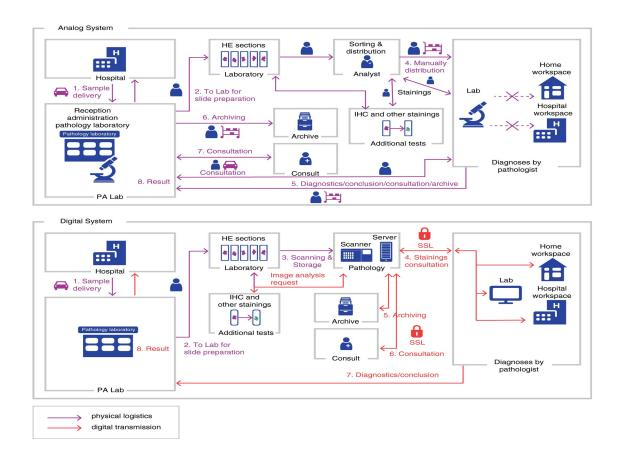


High **Quality** Medical Device products to market





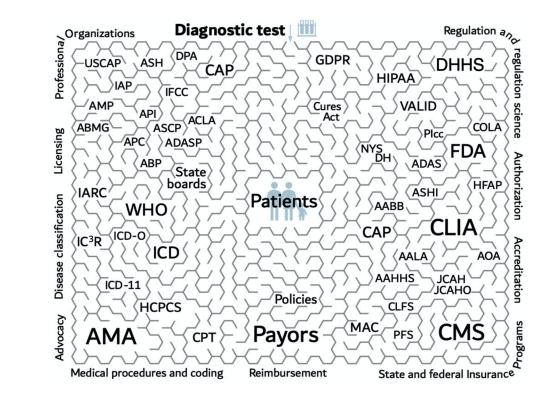
Analog to Digital Pathology







How do IVDs reach the patients?

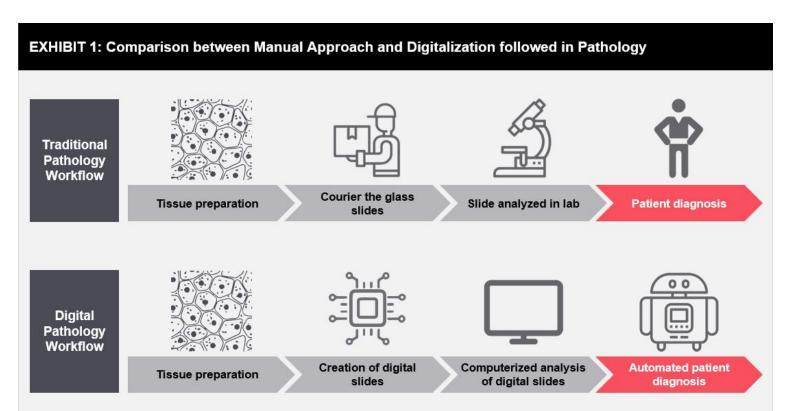








Keep it simple



Source: Pathkids.com





Innovation through the lens of the patient

Translating research into clinical applications, generating strong clinical evidence, improving market access and defining strategies for patients and providers to have timely access to innovative devices, emerging products and effective treatments using science, such as regulatory and clinical science.







Mission: facilitate awareness, education and adoption of digital pathology and Al applications in healthcare and life sciences.



DPA fosters an exchange of ideas helping members understand, navigate, and influence the future of pathology.



JOIN OUR COMMUNITY & CONNECT WITH 2,600+ DIGITAL PATHOLOGY PROFESSIONALS!



DPA COLLABORATE

The online community for members to connect, innovate, and learn.

Share ideas, pose questions, and network with your peers

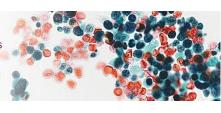


DIGITAL ANATOMIC PATHOLOGY ACADEMY (DAPA)

WSI EDUCATIONAL PLATFORM PROVIDED BY THE DPA FOR ITS MEMBERS

Cloud-based platform provides annotated digital slides with diagnosis and relevant information of morphology and ancillary testing

MEMBER LOGIN





Beyond the Scope

a podcast focusing on the hot topics in digital pathology





OCTOBER 16-18 | MGM GRAND | LAS VEGAS, NV















R&S Taskforce

- R&S Taskforce focuses mainly on
 - Developing general principles for regulatory clearance
 - Create clarity around regulations for digital pathology devices
 - Aligning around standards such as DICOM, color, to facilitate regulatory pathways for medical devices
- Area is in the competitive phase



https://www.thebuxtonpartnership.co.uk/blog/stay-up-to-date-on-changing-compliance-regulations/

Aim to move digital pathology forward and ultimately improve patient care and are complementary to each other





Market access

CPT codes per January 2022:

 Accepted addition of add-on codes X018T X030T to report additional **clinical staff** work and service requirements associated with **digitizing glass** microscope slides for primary diagnosis; and addition of a new heading in the Category III section and guidelines to define digital pathology digitization procedures

What do we do with this?

- Allow labs to record activity and begin tracking the value of DP
- Categorization, crosswalk, PC and/or TC
- Work with organizations like the AMA and CAP to determine the best approach to value DP solutions (including AI) and more
- DPA-F is seeking funding to focus on **outcome studies**



Allied Societies

"Great things are done by a series of small things brought together."

-Vincent Van Gogh

- Bring Precision
 Medicine to Patients
- Proofpoints
- Increase awareness







Key Takeaways and Considerations

Patient


Allied Societies

Keep it simple

Proofpoints to support Market Access

AND...







Thanks to all DPA Task Force members and allied societies including their members



Q&A



Esther Abels
Visiopharm
DPA President



Dr. Daniel GonzalezUniversity of Pittsburgh
Medical Center



THANK YOU!

Please complete the electronic evaluation to be sent via email.

This webinar recording will be made available to DPA members. Visit the DPA website to join the today.

2022 Virtual Symposium: Finding Pearls from Broken Glass







Mission: facilitate awareness, education and adoption of digital pathology and AI applications in healthcare and life sciences.



DPA fosters an exchange of ideas helping members understand, navigate, and influence the future of pathology.



Join our community & connect with 2,600+ digital pathology professionals!



DPA COLLABORATE

The online community for members to connect, innovate, and learn.

Share ideas, pose questions, and network with your peers



DIGITAL ANATOMIC PATHOLOGY ACADEMY (DAPA)

WSI EDUCATIONAL PLATFORM PROVIDED BY THE DPA FOR ITS MEMBERS

Cloud-based platform provides annotated digital slides with diagnosis and relevant information of morphology and ancillary testing

MEMBER LOGIN





Beyond the Scope

a podcast focusing on the hot topics in digital pathology





OCTOBER 16-18 | MGM GRAND | LAS VEGAS, NV











